# 2 Gaines Standard Radial 25X50 (625Amp)

EARTHING RETURN CURRENT UNITS (ERCU)

### EARTHING CONTACTS FOR METRO AND TRAM



The flow of electric current through the axle box roller bearing of railway vehicles is one major problems for the safety and reliability of rolling stock.

The electrification of networks, the increase of power installed on board vehicles and higher speeds lead to an increase of risks of bearings damaged by electric current flow. As a result, the use of Earth Return Current Units, already indispensable on electric locomotives, is being extended to other vehicles by the large European railway companies.

Since 50 years, Mersen devices by virtue of their effectiveness (low contact resistance, permanence of contact), are very well suited for the protection of such bearings.

On all the vehicles of a train, the currents that can flow through the axle box roller bearing have various origins and their magnitude varies from the first to the last vehicles. The origins are:

- The electric locomotive or power car: Traction current in the return current path and current supplied in the return path from trailer vehicles. This latter origin also applies to diesel electric traction.

- The trailer vehicles equipped with generators supplying power to several trailers of a train where the return path is formed by earthing of the vehicles.

- The track: return current of trains running on the same track; signalling currents; stray currents emanating from industrial trackside installations.

In the 3 cases above, train and track are parallel conductors.

- Accidental: faulty insulation on one or more pieces of electrical equipment on board any of the vehicles; overhead line falling onto the train.

The flow of current through roller bearings while the vehicles are

### FEATURES & BENEFITS

- Protected against dust penetration, water splash and shock
- Permanence of contact
- Very Low maintenance cost
- Fast and easy brush replacement
- Low cost and simple fixing on the bogie
- The Radial contact 2 brushes 25 x 50 Earth Return Current Unit to provide an effective shunt around the bearings.
- There is a possibility to supply a complete adaptation including the guard, slip ring, etc...
- Possibility to adapt the height dimension

### **APPLICATIONS**

• Earth Return Current Unit for Metro and Tram

CE



Earthing Return Current Units (ERCU) / DS-GR2GR2550625-05-0119\_EN

stationary or running, produces damages characterized by craters or scoring (washboarding) respectively and whose development is dangerous. This result in substantial overheating leading to the destruction of the roller bearing or seizure of the axles.

To avoid such damages, it is necessary to use devices shunting the greatest part of the current through the axles and wheels without flowing through the roller bearings.

Some references :

Railway : Juniper, Virgin (GB)

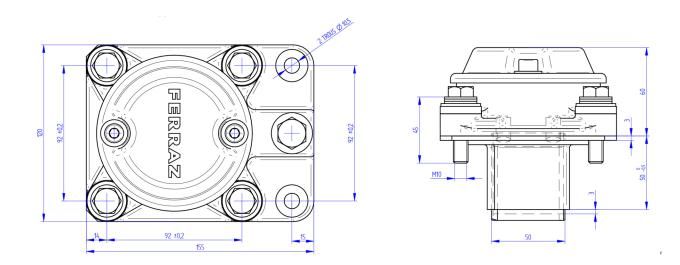
## TECHNICAL DATA

	625 Amp 2G 25x50
Mounting	Radial
Rated current	625 A
Number of brushes	2
Cross section of the brushes	25 x 50 mm
Short time whithstand current 100ms	6 kA
Short time peak withstand current	16.5 kA
Resistivity	5 moHms
Constant brush pressure	34 kPa
Material of body	CuPro Aluminium, connection tinned
Material of cover	Aluminium alloy
Material of spring and screws	stainless steel
Material of insulating ring	Polyester glass fiber
IP	547

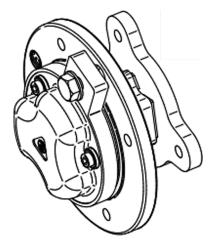


### DIMENSIONS

Earth Return Current Unit - 2 brushes 25 x 50 - Standard (dwg 113790)



### FUNCTIONS



### Operations

In the patented Earth Return Current Unit the contact is made to the axle end by means of 2 independent brushes guided in 2 boxes of rectangular section in the radial direction of the axle. Two independent pressure systems of the close coiled roller spring type without inertia, apply a constant pressure to each of the 2 brushes.

The Earth Return Current unit is fitted to the axle by means of an adaptation part which replaces the axle box end cover, and is therefore easily accessible. For the inspection purposes, it is a simple matter of undoing 3 screws removing the cover/spring assembly for access to the brushes. An insulating support positioned between the Earth Return

Current Unit and part ensures the effective shunting of the roller bearing by the unit.

The connection lug for the electrical connection is an integral part of the unit.

The rotating contact face is a disc fitted to the axle end and possibly protected against lubricants emanating from the axle box bearing by a guard.

Due to the simplicity of the device and the very slow rate of brush wear (about 1 to 3mm per 100'000 km or 190'000 miles after patina creation), maintenance required is virtually zero. With the appropriate brush grade the formation of the skin on the surface of the contact disc can be observed and no evidence of hammering nor bevelling appears on the brush contact faces. The brushes are generally a metal graphite mixture grade manufactured by Mersen.





## 2 Gaines Standard Radial 25X50 (625Amp)

## FUNCTIONS



### Slip ring - Housing

Mersen can study, design and supply the housing adapted to your bogie



### **Ground Brush Ring**

Mersen can provide in addition the ERCU and the housing, the ring made of Cu Sn8 Ni3P. This ring must be mounted hot on the axel.



### Brushes

Replacement brushes dedicated to your ERCU can be provided for maintenance



### **Connexion cables + Braided cable**

Connexion cables or braided cables are studied for your application. Mersen can supply and guarantee them.

They are delivered with the possibility to customized the total length plus the adapted hardware for bolted joint.



## 2 Gaines Standard Radial 25X50 (625Amp)



#### **Electrical isolation**

ERCU are sealed to offer electrical isolation and a perfect protection from outside agression and dirty environments.

#### **Connexion plate**


Connection plate can be designed for "external" or "internal" connections to meet your requirements. Also the cover of the ERCU can be electrically isolated.





#### **Cable support**

Standard version of ERCU offer 96 hours protection against salt mist but Mersen can propose higher protection with Zinc Nickel coating on the cover for 500 hours protection and a cataphoresis coating on the cover for a protection up to 1000h against salty mist.



### **Salt mist protection** Mersen can add identification like data Matrix or QR code on each product



## 2 Gaines Standard Radial 25X50 (625Amp)



### **Personal identification**

Cable supports system can be studied to hold the cable and enlarge its life.



### Painting of Steel covers

We can paint the metal covers on your ERCUs to the color specified as per the RAL chart, for purely cosmetic reasons.



### Training and technical support

All around the world, Mersen technical team can help you for technical support and can offer you customized training sessions for your Maintenance team.



### LCC; RAMS; Type tests

Mersen teams can supply Life Cycle Costs "LCC" and Reliability Availability Maintenability Safety "RAMS" and Faillure Mode and Effect Analysis "FMEA" studies. They can operate Qualification type tests.

## ACCESSORIES



ERCU Cover



### **Covers/cover caps**

Catalog number	Package	Weight
ERCU COVER	1 piece	2 kg
ISOLATED ERCU COVER	1 piece	1.5 kg

### Brushes

Catalog number	Package	Weight
Brushes 25 X 50	24	30 g



## ACCESSORIES



2G 25 x 50 Radial Brush Holder





### Seal

Catalog number	Package	Weight
O-Ring seal	1 piece	5 g
Gasket	1 piece	10 g

### **Insulating spacer**

Catalog number	Package
Insulating Spacer	1 piece

### **Clamping plate**

Catalog number	Package	Weight
Clamping Plate	1 piece	0.2 kg



O Ring and Gaskets

Insulating Spacer

Clamping plate



Insulating bushing

### **Insulating bushing**

Catalog number	Item number	Package	Weight
ISOLATING SPACER DIAM 7	D116383	1 piece	20 g
ISOLATING SPACER DIAM 8,5	Y116861	1 piece	20 g
ISOLATING SPACER DIAM 17	Q109471	1 piece	25 g
ISOLATING SPACER TGV DIAM 11	G041314A	1 piece	25 g
ISOLATING SPACER DIAM 9	T118559	1 piece	20 g



Cable clamp strain relief

Cable Clamp Strain Relief 1 piece 0.1 kg

Catalog number

## ACCESSORIES



Cable Clamp Strain Relief



Silohm resistances

## Silohm resistances

Catalog number	Item number	Package	Weight
RD6 R0,04/10 EPAIS.11	N1048421A	-	40 g
RD6 R0,010/10 EPAIS.11	P1048422A	-	40 g
RD6 R0,04/20 EPAIS10	X202443A	-	40 g
RD6 R0,05/20 EPAIS.11	Y202444A	-	40 g
PAPYEX WASHER EP:0,4 48MM	Z202445A	-	5 g
STAINLESS STEEL WASHER 17X50	A154008	-	50 g
INSULATING BUSHING 16X19	W1048428	10 pieces	25 g
INSULATING BUSHING 30X18	G154014	-	25 g
STAINLESS STEEL WASHER DIAM 50	X1048429	-	60 g
COVER 8x53	Y1048430	-	10 g

Package

Weight

### Cables





Connexion cables

